

Alfa Laval AXP10

Brazed plate heat exchanger for extreme high-pressure requirements

Introduction

Alfa Laval AXP is specifically designed to work in air conditioning and other refrigeration applications, where the pressure requirements are extremely high.

Applications

Because of their high-pressure performance, they are particularly well-suited to ${\rm CO_2}$ applications, such as transcritical gas cooling.

Benefits

- Tolerates extremely high operating pressures
- Compact
- Easy to install
- Self-cleaning
- Low level of service and maintenance is required
- All units are pressure and leak tested
- Gasket free

Design

The brazing material seals and holds the plates together at the contact points ensuring optimal heat transfer efficiency and pressure resistance. Using advanced design technologies and extensive verification guarantees the highest performance and longest possible service life.

Examples of connections







External thread

Soldering

Welding

Technical Data

Standard materials	
Cover plates	Stainless steel
Connections	Stainless steel
Plates	Stainless steel
Brazing filler	Copper

Dimensions and weight ¹	
A measure (mm)	8 + (1.12 * n)
A measure (inches)	0.31 + (0.04 * n)
Weight (kg) ²	0.323 + (0.04 * n)
Weight (lb) ²	0.71 + (0.09 * n)

¹ n = number of plates

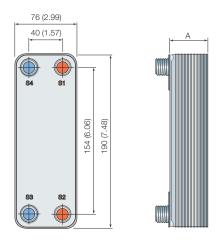
 $^{^{2}}$ Excluding connections

Standard data		
Volume per channel, litres (gal)	0.01 (0.0026)	
Max. particle size, mm (inch)	0.4 (0.016)	
Max. flowrate ¹ m3/h (gpm)	1.4 (6.2)	
Flow direction	Parallel	
Min. number of plates	10	
Max. number of plates	150	

¹ Water at 5 m/s (16.4 ft/s) (connection velocity)

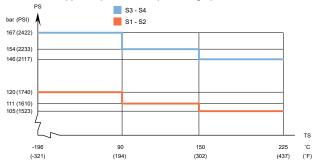
Dimensional drawing

Measurements in mm (inches)

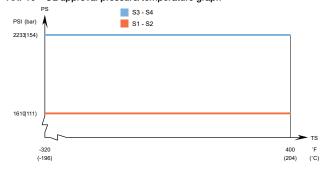


Design pressure and temperature

AXP10 - PED approval pressure/temperature graph



AXP10 - UL approval pressure/temperature graph



Designed for full vacuum.

Alfa Laval plate heat exchangers are available with a wide range of pressure vessel approvals. Please contact your Alfa Laval representative for more information.

NOTE: Values above are to be used as an indication. For exact values, please use the drawing generated by the Alfa Laval configurator or contact your local Alfa Laval representative.

This document and its contents are subject to copyrights and other intellectual property rights owned by Alfa Laval Corporate AB. No part of this document may be copied, re-produced or transmitted in any form or by any means, or for any purpose, without Alfa Laval Corporate AB's prior express written permission. Information and services provided in this document are made as a benefit and service to the user, and no representations or warranties are made about the accuracy or suitability of this information and these services for any purpose. All rights are reserved.

CHE00016-5-EN-GB © Alfa Laval Corporate AB